


### CHOOSE YOUR MOUNT

#### Inside:

Mounted within the window frame

A clean, uncluttered look

For mounting depth requirements, refer to our "Specifications" tab online for each product you are ordering

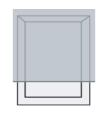


# Outside:

Shade is mounted to the wall, ceiling or molding around the window

Makes window area appear larger; helps hide unattractive windows or molding

Requires at least 2" of flat space above window molding for mounting brackets

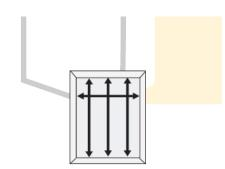


#### MEASURE YOUR WINDOW

#### Inside:

Step 1: Measure the inside width at the top of the window. Round to the nearest 1/8". This is your ordering width. (ShadesOnline takes necessary deductions.)


Step 2: Measure the height at 3 places: left side, middle and right side. Round up to the nearest 1/8". Enter the longest measurement on your worksheet. This is your ordering height.



## Outside:

Step 1: Measure the width of the area you want to cover. Remember that the fabric will be narrower than the width you order, so we recommend adding at least 3 inches (1 1/2" on each side) to help eliminate light gaps and ensure privacy. Enter this width on your worksheet; it is your ordering width and the width of the shade (no deductions will be taken).

Step 2: Measure the height of the area you want to cover including any extra overlap. Enter this height on your worksheet; it is your ordering height and the height of your shade (no deductions will be taken).



COM.

MOUNTING INFORMATION						
PRODUCT	DUSTBOARD SIZE	MINIMUM DEPTH	MINIMUM DEPTH	MINIMUMSPACE REQUIRED FOR	INSIDE MOUNT DEDUCTIONS	OUTSIDE MOUNT ADDITIONS
		REQUIRED FOR SECURE INSIDE MOUNT	REQUIRED FOR FLUSH INSIDE MOUNT	OUTSIDE MOUNT	(BRACKET TO BRACKET)	ADDITIONS
WITHOUT VALANCE	N/A	1/4"	2 1/4"	2 1/4"	-1/8"	N/A
METAL/FABRIC VALANCE INSERT	N/A	1 1/4"	2 1/4"	1 1/4"	-1/8"	N/A
UPHOLSTERED VALANCE	IM 2 1/2" <b>/</b> OM 3 1/2"	1 1/4"	3"	3"	-1/16"	+1"
LARGE METAL/FABRIC VALANCE INSERT	N/A	1 1/2"	4 1/4"	2 1/4"	-1/8"	N/A
LARGE UPHOLSTERED VALANCE- INSIDE MOUNT	3"	1 1/2"	3 1/2"	N/A	-1/16"	N/A

NOTE: LARGE METAL/UPHOLOSTERED VLANCES MAY BE NEEDED FOR OVERSIZED SHADES. PLEASE CONTACT CUSTOMER SERVICE FOR FURTHER DETAILS.